#### **INCLUDED IN THIS BOX**

- LUMIN Amp
- Power Cable
- Quickstart Guide
- Safety Information

#### **CUSTOMER SUPPORT**

**Online**Visit our website at www.luminmusic.com

**Email**Send support emails to support@luminmusic.com





© 2018, All Rights Reserved.



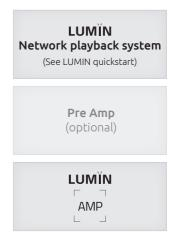




Contains important volume instructions

### WHAT YOU NEED

Typical LUMIN system components:



Loudspeakers



#### **FOLLOW US ON FACEBOOK**

We publish news of major updates to the LUMIN firmware and App on our page as well as news of new products and reviews. www.facebook.com/luminmusic

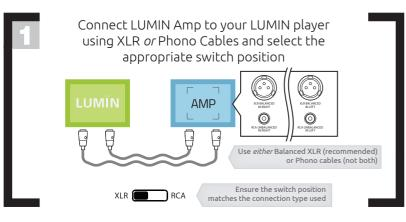


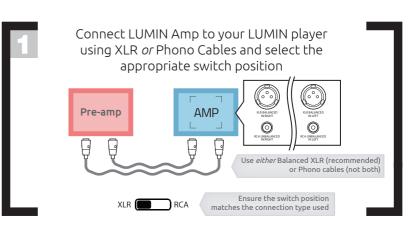
- When turning on your system, always turn LUMIN Amp on last
- When turning off your system, always turn LUMIN Amp off first
- Ensure the App or Pre-amp volume is at a low level before turning LUMIN Amp on
- On initial setup, follow the instructions overleaf

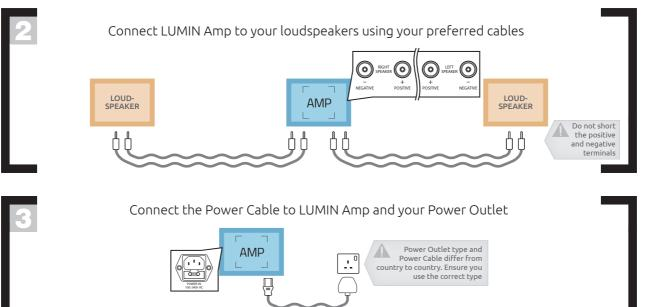


OR

# **USING A PRE-AMP**



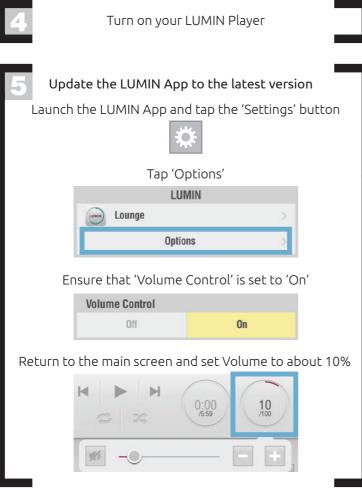






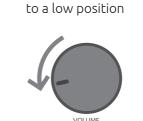
## BEFORE SWITCHING ON LUMIN AMP

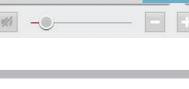




Turn on all devices **EXCEPT** LUMIN Amp

Set the volume level on the pre-amp





Turn on all devices - LUMIN Amp last



You can now play music and adjust the volume to your liking